# Planning, Monitoring & Evaluation Diagnostic Assessment Tool

Dr Victor Naidu, Ms Morakane Segopolo, Mr Tshepo Mosana



**E Capacity Development Directorate** 

### What is the PM&E diagnostic assessment tool?

- This is a voluntarily PM&E self-assessment tool for government departments
- The tool assesses department's current planning, monitoring and evaluation system
- The assessment results are used to formulate an improvement plan to address areas of weaknesses
- ➤ The improvement plan identifies support mechanisms to continuously improve PM&E system
- ➤ The Assessment Tool focuses on 6 key PME focus areas and 36 standards
- ➤ The standards were derived from a comprehensive research study of M&E system across government
- > It can be adapted for different sectors and is demand driven
- It has been internationally benchmarked- IRBM Malaysian model and is web based



# **Purpose and Objectives**

#### **Purpose**

To assess and strengthen department's PM&E system.

#### **Objectives**

- To assess departments' PM&E systems against set of key PM&E standards
- To develop an improvement plans to address areas of weaknesses
- To facilitate support to departments to continuously improve and track progression over time



# PM&E Key Focus Areas and Standards

Enabling Environment for PM&E	Organisational Capacity	Planning	Data Management	Evaluation	Use of M&E Information
Demand for information	M&E Diagnostic Skills Assessment	Situational analysis	Data management plan	Planning for evaluation	Decision- making
Organisational culture	Posts supporting M&E function	Alignment	Data collection	Managing Evaluation	Learning for improved programme implementation
Planning, M&E as a management function	Capacity Development	Programm e design	Information management system	Conducting Evaluations	Allocation of scarce resources
Planning, M&E Policy Framework	Roles and responsibilities	Consultati	Programme Monitoring and /or Evaluation reports	Disseminatio n and publication	Accountability 4



# Methodology for implementing the PM&E Assessment

#### Step 1

➤ A need to customise the generic assessment standards as per sector mandate (policies and reporting requirements)

#### Step 2

Sector department conducts the self-assessment

#### Step 3

> DPME develop the assessment report and improvement plan

#### Step 4

> DPME present the assessment report and facilitate feedback on the improvement plan and support mechanisms

#### Step 5

DPME facilitate support to strengthen department PME system

#### Step 6

Department implement improvement plan



### Target group to administer the tool

- M&E officials: this relates to the category that has the ability to gather and analyse, present and verify data on the departmental activities.
- **Programme managers:** these may comprise of Middle and Senior Management responsible to apply an evidence-based approach to monitor, evaluate and report the implementation of programmes in the institution.
- Executive management: responsible to assess information collected through the M&E process, and use this information for planning, budgeting, reviewing policies, decision making and improving policies, strategic and operational plans and future interventions



# Rating scale of assessment areas

➤ The tool identifies three progressive levels of improvement on which each M&E standard will be measured against

Levels	Description	Maturity level
Level 1	non-compliance with good M&E practice	Basic
Level 2	partial demonstration of good M&E practice	Intermediary
Level 3	full demonstration of good M&E practice	Advanced



# Implementation of the PME assessment tool in six provinces

#### **Pilot sites 2014/15**

- > EC Education in King Williams Town District
- ➤ Gauteng Provincial Health in West-Rand Health District( Leratong Hospital)
- North-West Provincial Health- Ngaka Modiri Molema District
- Commission for Gender Equality

#### **Full Scale Implementation 2015/16**

- ➤ Northern Cape Office of the Premier
- ➤ Northern Cape Provincial Legislature
- Limpopo Provincial Health
- > Free State Provincial Health in Lejweleputswa Health District
- > Department of Higher Education and Training



# **Value Proposition**

- > Assessment is a collaborative process in which each group reflect and reach consensus on a score for each standard
- Voluntarily self-assessment which is demand led
- Assessment report provides the baseline for the PME system
- Departments develop their improvement plan and prioritise area for improvement
- DPME and departments develop the support strategy
- > The system provides baseline evidence for areas of training and support
- > Focus is on improvement and strengthening departments PM&E system
- ➤ Leveraging partnership e.g. JSI/SIFSA in the health sector, with resource nine provincial coordinators to support improvement



### Site visited and support provided

#### Commission for Gender **Equality**

• Guidance on the development of CGE M&E framework

West Rand Health District

• M&E training in partnership with JSI

Eastern Cape Department of Education

 Advisory support to UFH on Post Graduate M&E Diploma - 60 EC officials enrolled on the training

Dr KK Health District

North-West Province NMM and • Training on developing M&E framework, PSETA bursary to 10 officials to study at WITS M&E PGD

Department of Higher **Education and Training** 

 Advisory support on assessment of DHET M&E of post school education system

Northern Cape OTP

• Planning support on M&E training in 2016/17

Northern Cape Provincial Legislature

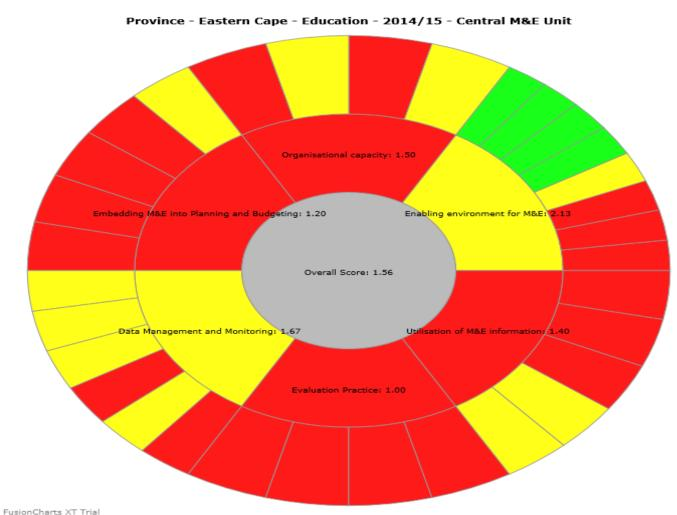
• Planning support in 2016/17

Limpopo Department of Health

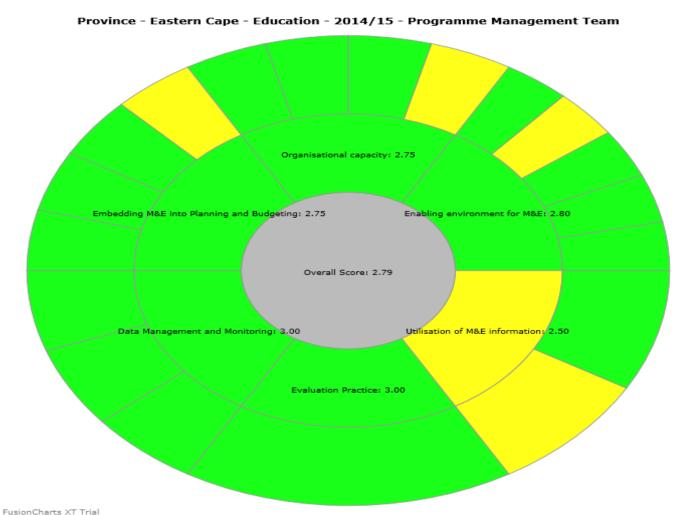
• Training on Standard Operating Procedures in partnership with JSI



### Reflection on ratings by school Principals

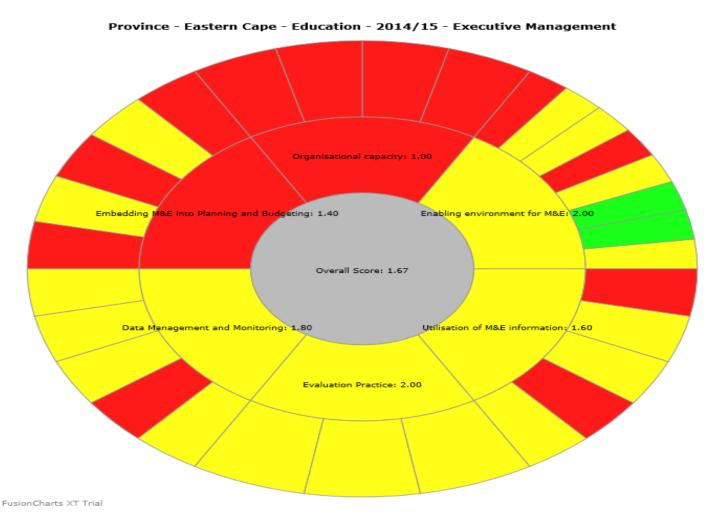


# Reflection on ratings by WSE programme management team

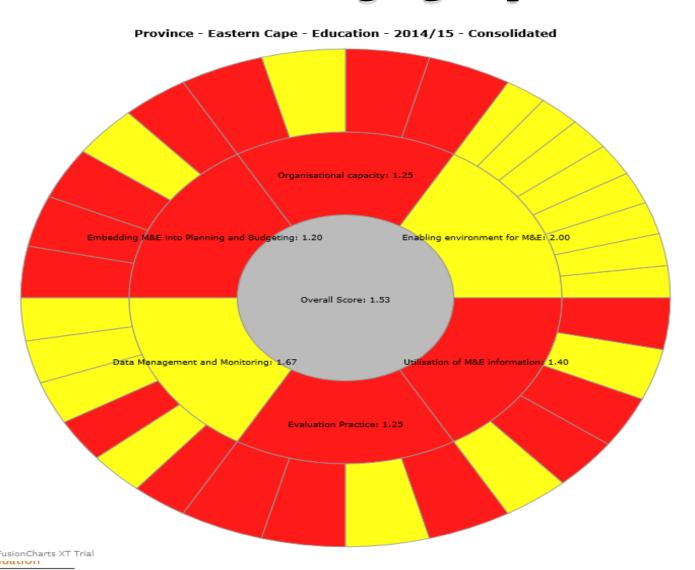




# Reflection on ratings by Executive management team District executive managers in the Quality promotion and Standards Directorate



# Reflection on ratings: Consolidated scores of the three target groups



Planning, Monitoring and Evaluation REPUBLIC OF SOUTH AFRICA

# Analysis and comments made by respondents

M&E Key Focus Area	Standard	Analysis and comments made by respondents		
Enabling	1.1 Internal demand for M&E information	The scores made by school principals on the first 3		
environment for	1.2 External demand for M&E information	standards were rated at level 1: <b>demand limited to compliance driven requests</b> . However, the picture was slightly different with programme and executive		
M&E	1.3 Rewards for evidence-based performance			
	1.4 Supportive organisational culture			
	1.5 M&E mainstreamed as a management function	managers as they felt there is an extensive demand for		
	1.6 Organisational mandate consistent with sector	internal/external M&E information		
	legislation			
	1.7 Comprehensive M&E Policy Framework			
	1.8 Policy coordination and alignment of monitoring			
	& reporting requirements			
Organisational	2.1 M&E specialist staffing	The principals highlighted that there are posts in the		
capacity	2.2 M&E Diagnostic Skills Assessment	Districts that are not clearly defined for schools to		
	2.3 Capacity Development	understand roles in such posts.		
	2.4 Roles and responsibilities of the central M&E			
	unit			
Embedding M&E	3.1 Planning for monitoring key performance	All the ratings for these standards with the exception of		
into Planning and	indicators	3.2 were rated by school principals and the district		
Budgeting	3.2 Relationship between the Planning, Budgeting	executives at a basic level. The executive officials		
	and M&E functions	highlighted that plans for evaluation have been		
	3.3 Technical Indicator Protocols	undertaken.		
	3.4 Budgeting and resourcing			
	3.5 Planning for evaluation			



### Analysis and comments made by respondents

M&E Key Focus	Standard	Analysis and comments made by respondents		
Area				
Data Management and 4.1 Data sourcing and collection		One critical aspect that was highlighted by school		
Monitoring	4.2 Utilisation of existing datasets	principals is that at times school information gets lost		
	4.3 Use of technology for data management	by officials at the districts. This implies that <b>safe keeping of school document</b> should be a priority. In terms of the use of technology for data management, the challenge was cited to be <b>unavailability of office equipment</b> , no photocopying machines at Districts.		
	4.4 Regular monitoring reports include data			
	analysis			
	4.5 Data audits and verification			
	4.6 Data archives and warehousing			
Evaluation Practice	5.1 Conducting evaluations internally	All the scores for these standards were rated at a basic		
	5.2 Conducting evaluations externally	level. An indication was made that there are no funds to		
	5.3 Evaluation role-players demonstrate requisite	outsource service provider for evaluation. In relation to		
	competences	dissemination of evaluation reports, it was indicated		
	5.4 Dissemination and publication	that this is only limited to when teachers are informed		
		of exam results.		
Utilisation of M&E	6.1 Improved decision-making	Most of the ratings for this M&E key performance area		
information	6.2 Learning for improved programme	were at level 1 and 2, and one of the reasons cited by		
	implementation	school principals was that the district focuses only on		
	6.3 Allocation of scarce resources	utilising information relating to Grade 12 results and		
	6.4 Accountability for performance	not on information that reflects the status of resources		
	6.5 Informing policy review	such as building. In addition to that it was also		
		indicated that is a contraction of process when it comes		
		to <b>promotion</b> because the same hard working		
		principals are not considered for promotion.		



# Improvement plan

Key Focus Area	Standard	Score	Areas of improvement/ Possible Solutions
Enabling environment for M&E	Internal demand for M&E information	2	<ul> <li>Effective use of WSE information: The schools must identify its own problems through self-evaluation</li> <li>Decentralisation of district budget and functions</li> </ul>
	External demand for M&E information	2	A need to improve infrastructure and school resourcing by District, e.g. availability of basic working resources such as photocopies
	Rewards for evidence-based performance	2	<ul> <li>Reward evidence based performance</li> <li>The district needs to lead and facilitate a supportive organizational culture</li> </ul>
	Supportive organisational culture	2	
	M&E mainstreamed as a management	2	SGB's, and initiative by the school to source sponsors
	function		Circuits awards (reward good performance and replicate best practice)
	Organisational mandate consistent with sector legislation	2	Self-Evaluation linked to SASASMS
	Comprehensive M&E Policy Framework	2	
	Policy coordination and alignment of monitoring & reporting requirements	2	
Organisational capacity	M&E specialist staffing	1	Appointment of more Circuit Managers
	M&E Diagnostic Skills Assessment	1	Multi- disciplinary teams should be formed to strengthen capacity to analyse SSE-
Organisational capacity	Capacity Development	2	(district responsibility)
			Peer learning
			Utilise the good performing
Organisational capacity	Roles and responsibilities of the central	1	Schools to support others: QLTC to influence others in Circuits.
	M&E unit		Initiate accountability mechanisms
			Educators curriculum related content
			Bursaries provided for educators
			SGBs: The District and the University assist to capacitate SGBs on roles and
			responsibilities and legislative mandate governing schools
			• Workshops
			INSET needs to be put in place
			Retention strategy: The District needs to consider skills and knowledge that is lost
			due to high resignation by experienced staff in the teaching profession
			Training in data management, including how to use SASAMS,EMIS and SEP
			Fill in vacancies



# Improvement plan

Key Focus Area	Standard	Score	Areas of improvement/ Possible Solutions
Enabling environment for M&E	Internal demand for M&E information	2	<ul> <li>Effective use of WSE information: The schools must identify its own problems through self-evaluation</li> <li>Decentralisation of district budget and functions</li> </ul>
	External demand for M&E information	2	A need to improve infrastructure and school resourcing by District, e.g. availability of basic working resources such as photocopies
	Rewards for evidence-based performance	2	<ul> <li>Reward evidence based performance</li> <li>The district needs to lead and facilitate a supportive organizational culture</li> </ul>
	Supportive organisational culture	2	
	M&E mainstreamed as a management	2	SGB's, and initiative by the school to source sponsors
	function		Circuits awards (reward good performance and replicate best practice)
	Organisational mandate consistent with sector legislation	2	Self-Evaluation linked to SASASMS
	Comprehensive M&E Policy Framework	2	
	Policy coordination and alignment of monitoring & reporting requirements	2	
Organisational capacity	M&E specialist staffing	1	Appointment of more Circuit Managers
	M&E Diagnostic Skills Assessment	1	Multi- disciplinary teams should be formed to strengthen capacity to analyse SSE-
Organisational capacity	Capacity Development	2	(district responsibility)
			Peer learning
			Utilise the good performing
Organisational capacity	Roles and responsibilities of the central	1	<ul> <li>Schools to support others: QLTC to influence others in Circuits.</li> </ul>
	M&E unit		Initiate accountability mechanisms
			Educators curriculum related content
			Bursaries provided for educators
			SGBs: The District and the University assist to capacitate SGBs on roles and
			responsibilities and legislative mandate governing schools
			• Workshops
			INSET needs to be put in place
			Retention strategy: The District needs to consider skills and knowledge that is lost
			due to high resignation by experienced staff in the teaching profession
			Training in data management, including how to use SASAMS,EMIS and SEP
			Fill in vacancies



# Lessons learned from the pilot

- ➤ Integrated approach that link planning, monitoring and evaluation, supported by IT as management functions
- > Collective engagement with assessment and improvement planning of the PME system, everyone is valued, neutralise the power relations between organisational layers
- > Entry point for identifying areas of improvement
- Clear set of standards to assess the PME system
- > Process is important District officials heard first hand from the principals what they considers to be key in the quality and the extent of the services the district provides, where these can make a difference for improving school and teacher performance,
- ➤ The need to spend more time developing support tools, and providing support to departments in the next phase of the project.

